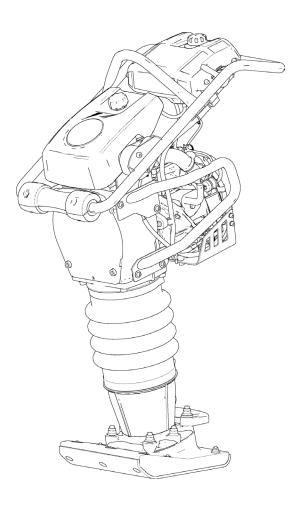


Spare parts list Rammer

	Valid from serial number
Rammer TA 65 280 mm (11 in.)	BGF000001





TA 65 Spare parts list

General information

This spare parts list applies to the following:

Part number	Description
3382 0003 88	Rammer TA 65 280 mm (11 in.)

Use only authorized parts. Any damage or malfunction caused by the use of unauthorized parts is not covered by Warranty or Product Liability. Any unauthorized use or copying of the contents or any part thereof is prohibited. This applies in particular to trademarks, model denominations, part numbers, and drawings.

Instructions for use

This spare parts list contains no safety regulations and is merely intended to assist in the ordering of spare parts.

For information about operating, servicing, or repairing, the relevant Safety and operating instructions must be consulted at all costs.

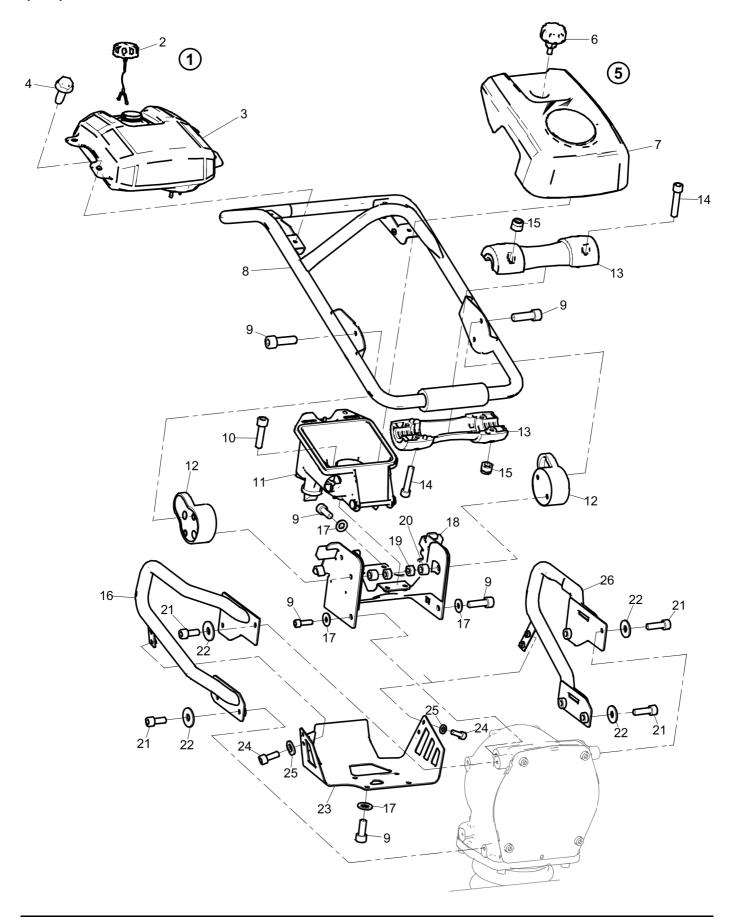
Please observe the safety instructions listed in the relevant Safety and operating instructions!

Contents

Spare parts list

Handle	1
Throttle control and fuel system	3
Air filter and engine installation	6
Transmission	
Spring unit	
Foot 280 mm (11 in.)	13
Labels	15
Kits	
One year service kit	
Shock absorber repair kit	19
Transmission repair kit	
Spring unit repair kit	23
Foot 280 mm (11 in.) repair kit	25

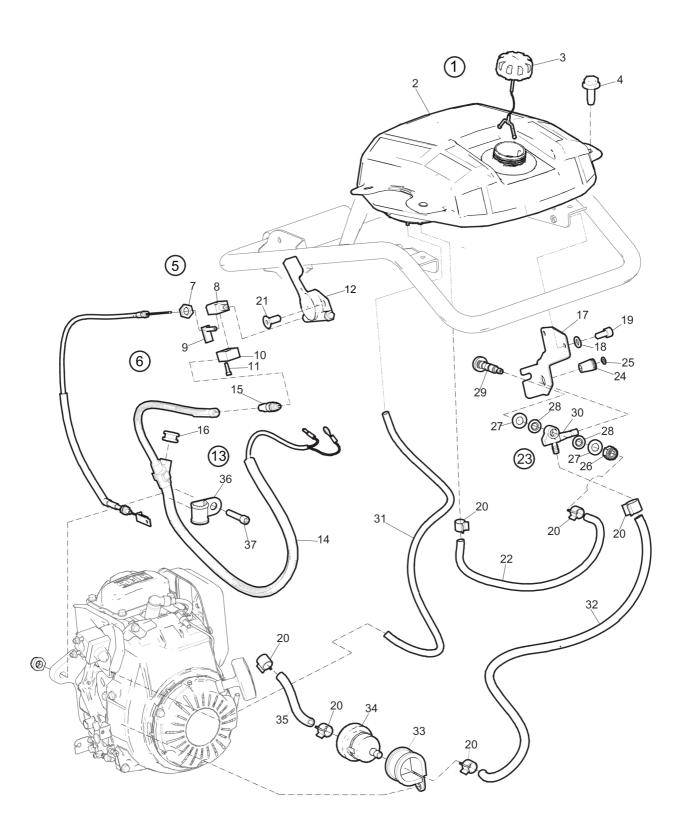
Spare parts list Handle



Refer to Parts Online for the most up to date information. The printed information might be outdated. Tue Apr 07 23:15:38 MDT 2015

Item	Part No.	Name	Qty	L
1	3382100311	Fuel tank, complete	1	
.2	3382011626	Fuel cap	1	
.3	-	Fuel tank	1	
4	0226030500	Screw	4	
5	3382100505	Hood, complete	1	
.6	9234000948	Hood knob	1	
.7	-	Hood	1	
.8	3382014309	Handle	1	
9	0211132303	Hex. Sock screw, M6S M8x20 8.8 fzb	12	
10	0211124903	Hex sock. screw	4	
11	-	Air filter housing	1	A
12	3382011297	Shock absober	2	
13	4700384496	Roller	2	
14	0211125003	Hexagon socket head cap screw	4	
15	0291112815	Locknut	4	
16	3382014314	Safety frame, right	1	
17	0301233500	Plain washer 8.4x16	8	
18	3382013052	Handle bracket	1	
19	0266211000	Hexagon nut	4	
20	3382012906	Spacer	4	
21	0211124703	Hex. Sock screw, M6x20, 8.8	8	
22	0300027464	Washer DIN9021	8	
23	3382014308	Engine cover	1	
24	0211124603	Hexagon socket head cap screw	4	
25	0301232100	Plain washer	4	
26	3382014313	Safety frame, left	1	

Spare parts list Throttle control and fuel system



Item	Part No.	Name	Qty	L
1	3382100311	Fuel tank, complete	1	
2	-	Tank	1	
3	3382011626	Fuel cap	1	
4	0226030500	Screw	4	
5	-	Throttle control, complete	1	
6	3382011608	Throttle wire, complete	1	
.7	-	Nut	1	
.8	-	Switch part, upper	1	
.9	-	Switch	1	
.10	-	Swirch part, lower	1	
.11	-	Screw	2	
12	3382011609	Handle, complete	1	
13	3382100312	Cable harness, complete	1	
.14	-	Cable harness	1	
15	-	Switch	1	
16	3382012916	End cover	1	
17	3382013037	Bracket	1	
18	0301231800	Flat washer	2	
19	0211120403	Screw	2	
20	0347010210	Hose clamp	6	
21	0216110051	Screw, M5 x 12 mm	2	
22	0075000209	Fuel hose	1	Α
23	3382014091	Fuel tap, complete	1	
.24	-	Knob	1	
.25	-	Snap Ring	1	
.26	0291112818	Lock nut, M8	1	
.27	0301233500	Plain washer 8.4x16	3	
.28	0661100054	Sealing washer	2	
.29	-	Fuel tap screw	1	
.30	-	Fuel tap	1	
31	0075000208	Fuel hose	1	В
32	0075000209	Fuel hose	1	С
33	0346100029	Pipe clamp	1	
34	3382012761	Fuel filter	1	
35	0075000209	Fuel hose	1	D
36	0346100203	Pipe clamp	1	
37	0211125003	Hexagon socket head cap screw	1	

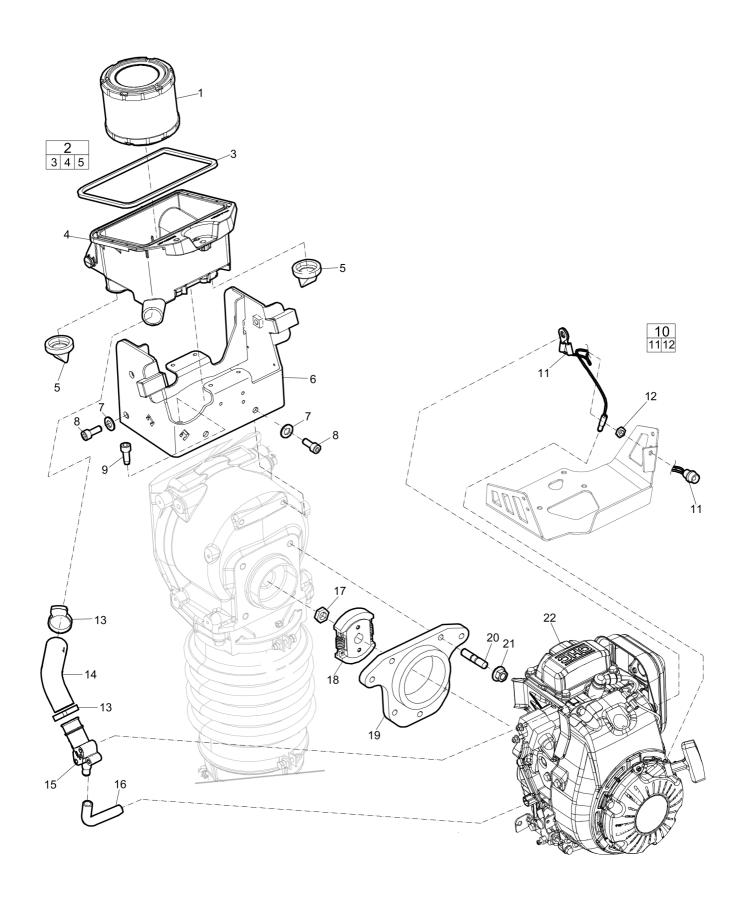
Comments for Page: Throttle control and fuel system

- A || Lenght = 215 mm
- B || Lenght = 350 mm
- C || Lenght = 415 mm
- D || Lenght = 65 mm

Spare parts list	Air filter and engine installation
	This page intentionally left blank

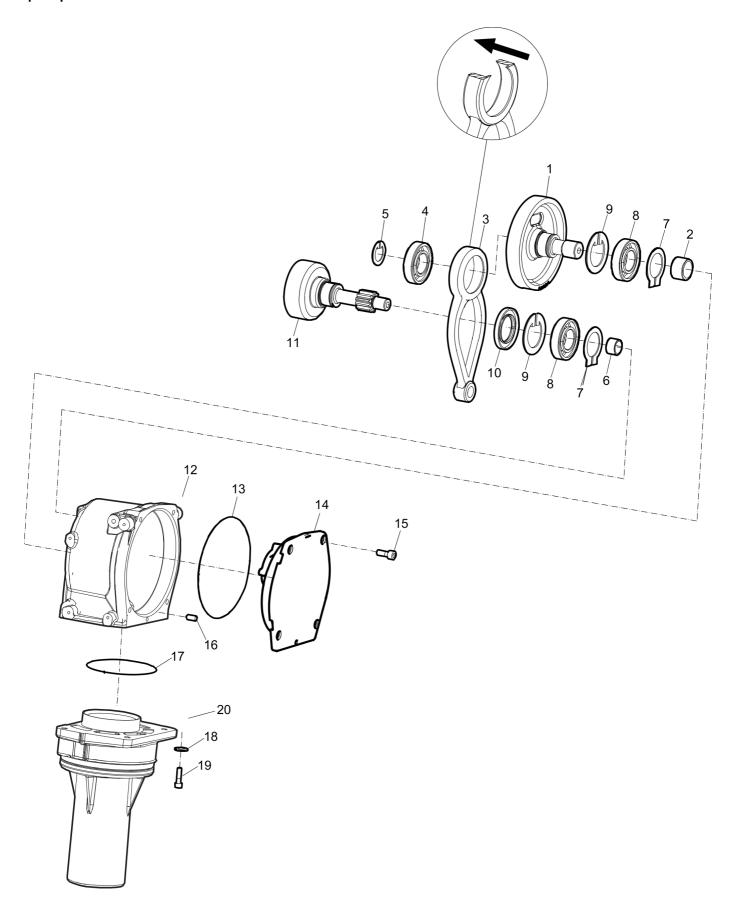
Spare parts list

TA 65 s/n BGF000001 -



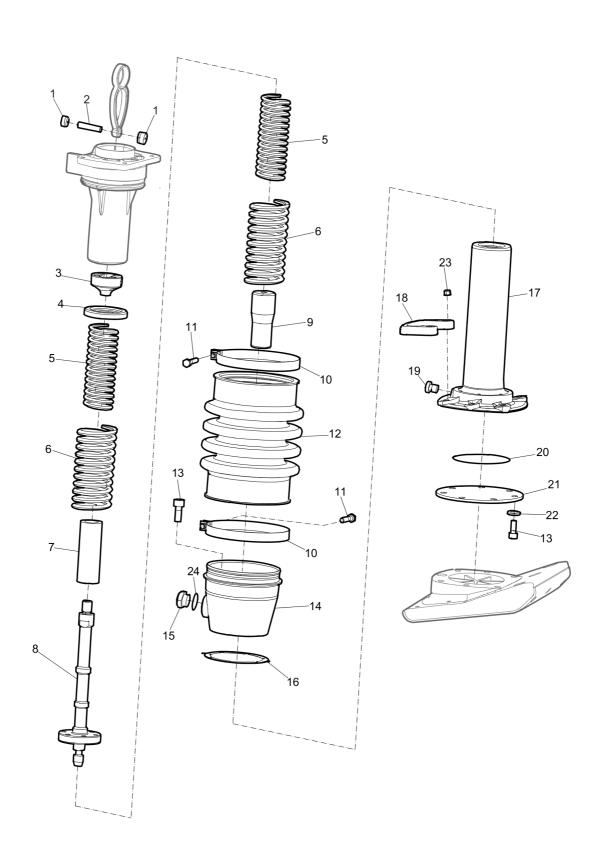
Item	Part No.	Name	Qty	L
1	3382011502	Air filter	1	
.2	3382011461	Air filter housing, complete	1	
.3	3382012499	Gasket	1	
.4	-	Air filter housing	1	
.5	3382011563	Evacuator valve	2	
6	3382013052	Handle bracket	1	
7	0301233500	Plain washer 8.4x16	4	
8	0211132303	Hex. Sock screw, M6S M8x20 8.8 fzb	4	
9	0211124903	Hex sock. screw	4	
10	3382012194	Engine oil indicator, complete	1	
.11	-	Wiring harness	1	
.12	-	Nut	1	
13	0347012230	Hose clamp	2	
14	3382011484	Air intake hose	1	
15	3382011473	Air hose connection	1	
16	4700379490	Hose	1	
17	0261109910	Nut, M12 x 1.25 mm A3K	1	
18	3382010862	Centrifugal clutch, complete	1	
19	-	Engine adapter	1	
20	4700384517	Stud, M10 x 47 mm	4	
21	0261109955	Nut, fine pitch, M10 x 1.25 mm	4	
22	3382012181	Engine, Honda GXR 120	1	

Spare parts list Transmission



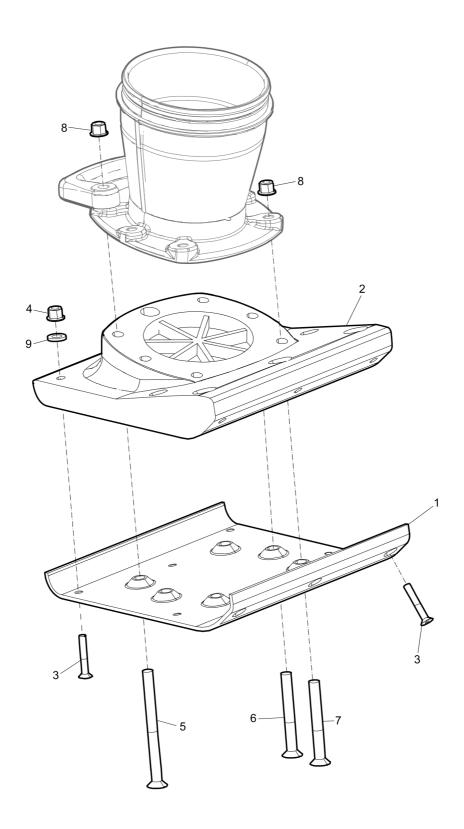
Item	Part No.	Name	Qty	L
1	4700380906	Gear wheel	1	
2	4700904950	Needle bearing	1	
3	4700380920	Connecting rod	1	
4	4700111078	Ball bearing	1	
5	0335112700	Retaining ring for shaft	1	
6	4700904949	Needle bearing	1	
7	0335113600	Snap ring	2	
8	4700903520	Bearing	2	
9	4700151025	Snap ring	2	
10	4700904952	Sealing	1	
11	4700381477	Shaft	1	
12	3382011251	Crankcase	1	
13	4700160106	O-ring	1	
14	4700377332	Cover	1	
15	4700508096	Hexagon socket head cap screw	4	
16	4700628006	Pin	1	
17	4700160035	O-ring	1	
18	4700904230	Washer	4	
19	4700508053	Screw	4	
20	3382012440	Outer tube	1	

Spare parts list Spring unit



Item	Part No.	Name	Qty	L
1	4700381482	Plug	2	
2	4700381479	Piston bolt	1	
3	4700381961	Rod piston head	1	
4	4700383681	Lid	1	
5	4700380895	Spring	2	
6	4700380894	Spring	2	
7	4700380899	Stop	1	
8	4700383668	Rod piston	1	
9	4700380902	Stop	1	
10	4700283631	Hose clamp	2	
11	4700500023	Screw, M8 x 40 mm 8.8 A2K	2	
12	4812070541	Bellows	1	
13	4700508092	Screw	12	
14	4700388409	Bellows support	1	
15	4700791395	Sight plug	1	
16	4700383666	Gasket	1	
17	4700383669	Inner tube	1	
18	4700384416	Handle	1	
19	4700904951	Plug	1	
20	4700160054	O-ring	1	
21	4700382369	Lid	1	
22	4700162009	Seal ring	6	
23	0291112845	Nut, M12, 10.9	2	
24	4700791376	Fiber washer	1	

Spare parts list Foot 280 mm (11 in.)



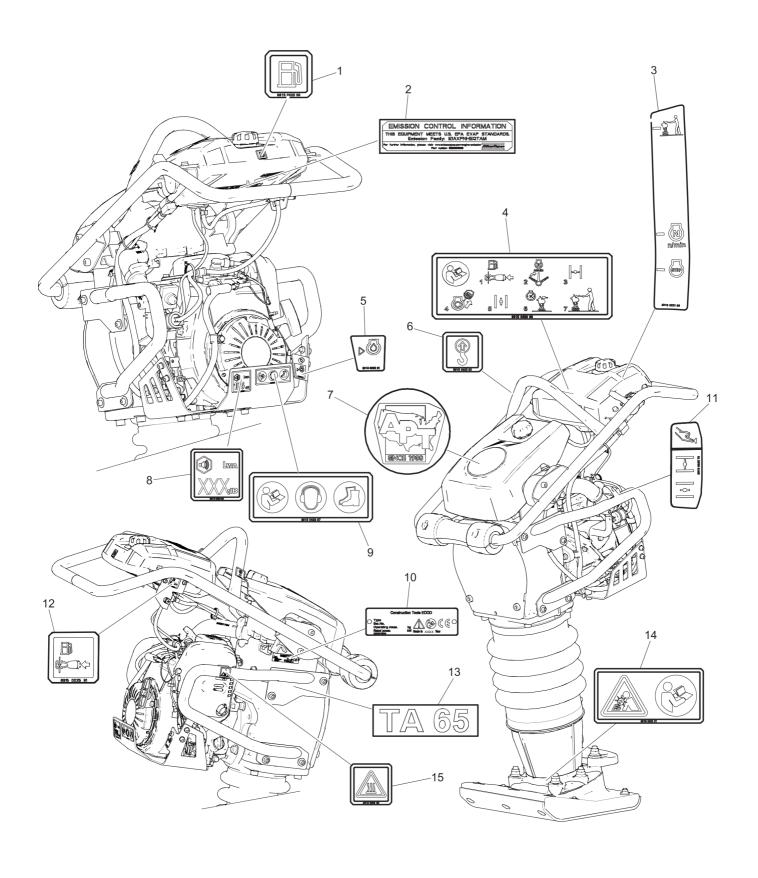
Item	Part No.	Name	Qty	L
1	4700382371	Ground plate	1	
2	4700382366	Foot	1	
3	4700791331	Screw, M8 x 50 mm NYLOK BLUE PATCH™(Known as TUF-LOK® in Europe)	8	А
4	-	Nut, M8 x 1.25 mm A2K	8	
5	4700791339	Screw, M12 x 150 mm 10.9 GEOMET®	2	В
6	4700791085	Screw, M12 x 100 mm 10.9 GEOMET®	2	В
7	4700791337	Screw, M12 x 110 mm 10.9 GEOMET®	2	В
8	-	Nut, M12 x 1.75 mm A3K	6	
9	-	Washer, 8.4 x 22 x 3 mm, 0.33 x 0.87 x 0.12 in. HV300	8	

Comments for Page: Foot 280 mm (11 in.)

A | NYLOK BLUE PATCH is a trademark of Nylok Corporation. TUF-LOK is a registered trademark of Nylok Corporation in Europe.

B | GEOMET is a registered trademark of Nof Metal Coatings North America Inc.

Spare parts list Labels



Item	Part No.	Name	Qty	L
1	8915002399	Label, fuel	1	
2	-	Label, emission control information	1	
3	8915002398	Label, start instruction	1	
4	8915002388	Label, start instruction	1	
5	8915002631	Label, engine oil indicator	1	
6	8915002393	Label, lifting point	2	
7	8915300213	Product label "APT"	1	
8	-	Sound power label	1	
9	8915002387	Safety label, read instructions, ear protection and safety boots	1	
10	-	Data plate	1	
11	8915002570	Label, engine choke and primer pump	1	
12	8915002591	Fuel tap ON/OFF	1	
13	8915300212	Product label "TA 65"	2	
14	4700791088	Safety label, compressed spring package	1	
15	8915002632	Safety label, hot surfaces	1	

Kits One year service kit

NO DRAWING AVAILABLE FOR THIS BOM

Item	Part No.	Name	Qty	L
1	3382100314	One year service kit		
.2	4700938934	Spark plug	1	
.3	3382011502	Air filter	5	
.4	4700938973	Rope	1	
.5	3382012761	Fuel filter	2	

Kits Shock absorber repair kit

NO DRAWING AVAILABLE FOR THIS BOM

Item	Part No.	Name	Qty	L
1	3382100315	Shock absorber repair kit	1	
.2	3382011297	Shock absober	2	
.3	0211132303	Hex. Sock screw, M6S M8x20 8.8 fzb	4	
.4	0301233500	Plain washer 8.4x16	4	
.5	0211132503	Hex. Sock. Screw, MCS6 M8x25	4	

Kits Transmission repair kit

NO EXPLODED VIEW
AVAILABLE
FOR THIS BOM

Item	Part No.	Name	Qty	L
1	4812155283	Repair kit, transmission	1	
.2	4700904950	Needle bearing	1	
.3	4700111078	Ball bearing	1	
.4	4700150009	Circlip ring	1	
.5	4700904949	Needle bearing	1	
.6	4700150014	Snap ring	2	
.7	4700903520	Bearing	2	
.8	4700151025	Snap ring	2	
.9	4700904952	Sealing	1	
.10	-	Nut, M12 x 1.25 mm A3K	1	
.11	4700160106	O-ring	1	
.12	-	Screw, M10 x 25 mm 8.8 A3K	4	
.13	4700160035	O-ring	1	
14	-	Washer, 10.5 x 22 x 2 mm, 0.41 x 0.87 x 0.08 in. 300 HV	4	
15	-	Screw, M10 x 35 mm 8.8 A3K	4	
16	-	Washer, 8.4 x 26 x 3 mm, 0.33 x 1.02 x 0.12 in.	1	
17	-	Screw, M8 x 25 mm 8.8 A2K	1	

Kits Spring unit repair kit

NO EXPLODED VIEW
AVAILABLE
FOR THIS BOM

Item	Part No.	Name	Qty	L
1	4812155284	Repair kit, spring unit	1	
.2	4700380895	Spring	2	
.3	4700380894	Spring	2	
.4	4700380899	Stop	1	
.5	4700380902	Stop	1	
.6	-	Screw, M8 x 20 mm 8.8 A2K	6	
.7	4700383666	Gasket	1	
.8	4700160054	O-ring	1	
9	-	Washer, 8.7 x 14 x 1 mm, 0.32 x 0.04 in. Type A	6	
10	-	Fibre washer, 27 x 32 x 2 mm, 1.06 x 1.26 x 0.08 in.	1	

Kits Foot 280 mm (11 in.) repair kit

NO EXPLODED VIEW
AVAILABLE
FOR THIS BOM

Item	Part No.	Name	Qty	L
1	4700939183	Foot 280 mm (11 in.) repair kit	1	
.2	4700382371	Ground plate	1	
.3	4700382366	Foot	1	
.4	4700791331	Screw, M8 x 50 mm NYLOK BLUE PATCH™(Known as TUF-LOK® in Europe)	8	Α
.5	-	Nut, M8 x 1.25 mm A2K	8	
.6	4700791339	Screw, M12 x 150 mm 10.9 GEOMET®	2	В
.7	4700791085	Screw, M12 x 100 mm 10.9 GEOMET®	2	В
.8	4700791337	Screw, M12 x 110 mm 10.9 GEOMET®	2	В
.9	-	Nut, M12 x 1.75 mm A3K	8	
10	-	Washer, 8.4 x 22 x 3 mm, 0.33 x 0.87 x 0.12 in. HV300	8	

Comments for Page: Foot 280 mm (11 in.) repair kit

A || NYLOK BLUE PATCH is a trademark of Nylok Corporation.

TUF-LOK is a registered trademark of Nylok Corporation in Europe.

B || GEOMET is a registered trademark of Nof Metal Coatings North America Inc.

Any unauthorized use or copying of the contents or any part thereof is prohibited. This applies in particular to trademarks, model denominations, part numbers, and drawings.

